Session Name: Carson Theming 4-20-2015 6-31 PM (2)

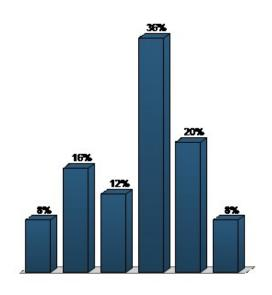
Date Created: 4/20/2015 4:42:35 PM **Active Participants:** 31 of 31

Average Score: 0.00% Questions: 20

Results by Question

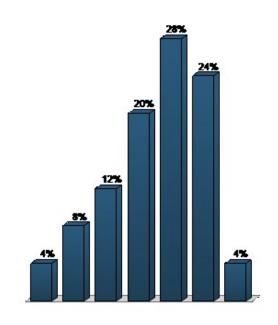
1. How long have you lived in Carson City? (Multiple Choice)

| | Responses | |
|------------------------|-----------|-------|
| | Percent | Count |
| 1-5 years | 8% | 2 |
| 6-10 years | 16% | 4 |
| 11-20 years | 12% | 3 |
| 21+ years | 36% | 9 |
| I was born here | 20% | 5 |
| I don't live in Carson | 8% | 2 |
| City | | |
| Totals | 100% | 25 |



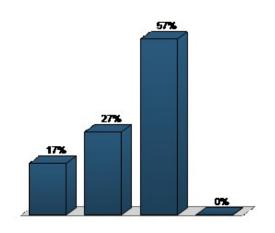
2. How old are you? (Multiple Choice)

| | Responses | |
|----------|-----------|-------|
| | Percent | Count |
| Under 18 | 4% | 1 |
| 18-29 | 8% | 2 |
| 30-39 | 12% | 3 |
| 40-49 | 20% | 5 |
| 50-59 | 28% | 7 |
| 60-69 | 24% | 6 |
| 70+ | 4% | 1 |
| Totals | 100% | 25 |



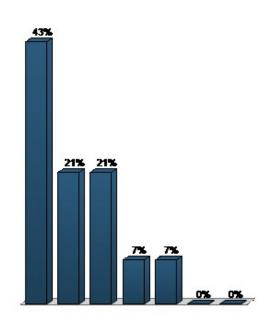
3. Why are you attending this meeting? (Multiple Choice)

| | Responses | |
|---|-----------|-------|
| | Percent | Count |
| To see the progress on the project | 16.67% | 5 |
| Share my thoughts on Theming ideas | 26.67% | 8 |
| Learn more (have not attended previous workshops) | 56.67% | 17 |
| I don't know | 0% | 0 |
| Totals | 100% | 30 |
| | | |



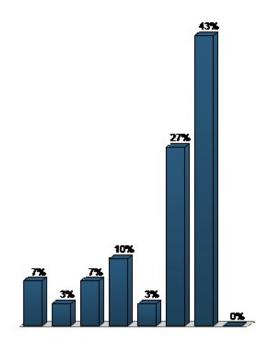
4. How often do you visit downtown? (Multiple Choice)

| | Responses | |
|----------------------|-----------|-------|
| | Percent | Count |
| Daily | 42.86% | 12 |
| A few times a week | 21.43% | 6 |
| Once a week | 21.43% | 6 |
| A few times a month | 7.14% | 2 |
| Once a month | 7.14% | 2 |
| Only to pass through | 0% | 0 |
| Never | 0% | 0 |
| Totals | 100% | 28 |



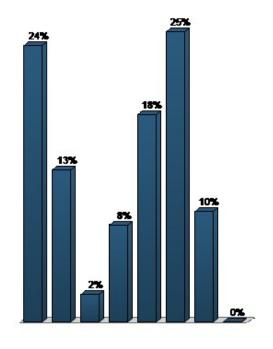
5. I usually go downtown to...(check all that apply) (Multiple Choice)

| | Responses | |
|---------------------|-----------|-------|
| | Percent | Count |
| Work | 6.67% | 2 |
| Shop | 3.33% | 1 |
| Dine | 6.67% | 2 |
| Meet Up | 10% | 3 |
| Recreate | 3.33% | 1 |
| For a Special Event | 26.67% | 8 |
| Pass Through | 43.33% | 13 |
| I don't go downtown | 0% | 0 |
| Totals | 100% | 30 |



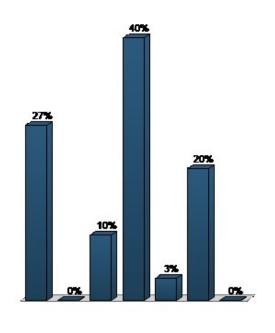
6. What are you proud of regarding downtown... (Choose top 3) (Multiple Choice - Multiple Response)

| | Responses | |
|--|-----------|-------|
| | Percent | Count |
| Historic Structures | 23.81% | 20 |
| Importance and Presence of Government | 13.1% | 11 |
| Ease of Parking | 2.38% | 2 |
| Pedestrian scale (feeling) | 8.33% | 7 |
| Public Facilities (museums and government buildings) | 17.86% | 15 |
| Community and Cultural Events | 25% | 21 |
| Diversity of Businesses | 9.52% | 8 |
| Other (please write on comment card) | 0% | 0 |
| Totals | 100% | 84 |



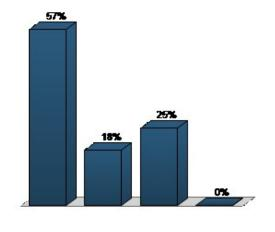
7. What do you feel needs improvement in downtown? (Multiple Choice)

| | Responses | |
|--|-----------|-------|
| | Percent | Count |
| The Diversity of Businesses | 26.67% | 8 |
| Quality of Event Spaces | 0% | 0 |
| Parking Opportunities | 10% | 3 |
| Pedestrian Environment and Public Spaces | 40% | 12 |
| Wayfinding and Directional Signage | 3.33% | 1 |
| Overall Visual Quality | 20% | 6 |
| Other (please write on comment card) | 0% | 0 |
| Totals | 100% | 30 |



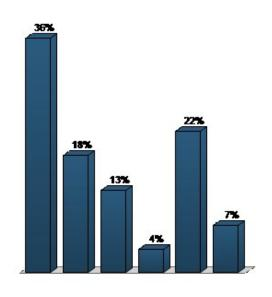
8. Of the three theming options, which do you prefer? (Multiple Choice)

| | Responses | |
|----------------|-----------|-------|
| | Percent | Count |
| Historic | 57.14% | 16 |
| Transportation | 17.86% | 5 |
| Civic/Capitol | 25% | 7 |
| No Preference | 0% | 0 |
| Totals | 100% | 28 |



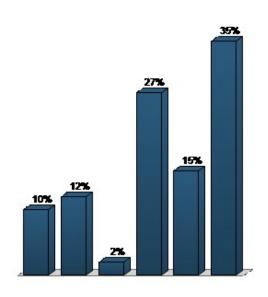
9. For the Historic Theme, what are the two elements you like the best? (Multiple Choice - Multiple Response)

| | Responses | |
|---------------------------|-----------|-------|
| | Percent | Count |
| Paving | 36.36% | 20 |
| Planter Walls & Seatwalls | 18.18% | 10 |
| Lighting | 12.73% | 7 |
| Decorative Fences | 3.64% | 2 |
| Furnishings | 21.82% | 12 |
| Emblems and Icons | 7.27% | 4 |
| Totals | 100% | 55 |



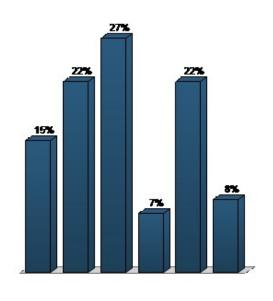
10. For the Historic Theme, what are the two elements you like the least? (Multiple Choice - Multiple Response)

| | Responses | |
|------------------------------|-----------|-------|
| | Percent | Count |
| Paving | 9.62% | 5 |
| Planter Walls & Seatwalls | 11.54% | 6 |
| Lighting | 1.92% | 1 |
| Decorative Fences | 26.92% | 14 |
| Furnishings | 15.38% | 8 |
| Emblems and Icons | 34.62% | 18 |
| Totals | 100% | 52 |



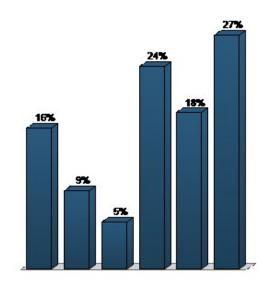
11. For the Transportation Theme, what are the two elements you like the best? (Multiple Choice - Multiple Response)

| | Responses | |
|---------------------------|-----------|-------|
| | Percent | Count |
| Paving | 15% | 9 |
| Planter Walls & Seatwalls | 21.67% | 13 |
| Lighting | 26.67% | 16 |
| Decorative Fences | 6.67% | 4 |
| Furnishings | 21.67% | 13 |
| Emblems and Icons | 8.33% | 5 |
| Totals | 100% | 60 |



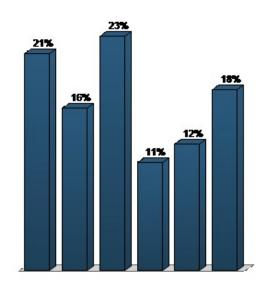
$12. \ For the \ Transportation \ Theme, what are the two elements you like the least? (Multiple \ Choice - Multiple \ Response)$

| | Responses | |
|---------------------------|-----------|-------|
| | Percent | Count |
| Paving | 16.36% | 9 |
| Planter Walls & Seatwalls | 9.09% | 5 |
| Lighting | 5.45% | 3 |
| Decorative Fences | 23.64% | 13 |
| Furnishings | 18.18% | 10 |
| Emblems and Icons | 27.27% | 15 |
| Totals | 100% | 55 |



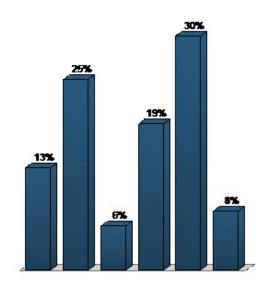
$13. \ For the \ Civic/Capitol \ Theme, what are the two elements you like the best? \ (Multiple \ Choice - Multiple \ Response)$

| | Responses | |
|---------------------------|-----------|-------|
| | Percent | Count |
| Paving | 21.05% | 12 |
| Planter Walls & Seatwalls | 15.79% | 9 |
| Lighting | 22.81% | 13 |
| Decorative Fences | 10.53% | 6 |
| Furnishings | 12.28% | 7 |
| Emblems and Icons | 17.54% | 10 |
| Totals | 100% | 57 |



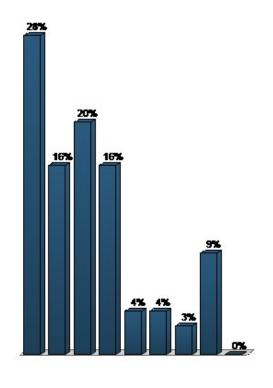
14. For the Civic/Capitol Theme, what are the two elements you like the least? (Multiple Choice - Multiple Response)

| | Responses | |
|------------------------------|-----------|-------|
| | Percent | Count |
| Paving | 13.21% | 7 |
| Planter Walls & Seatwalls | 24.53% | 13 |
| Lighting | 5.66% | 3 |
| Decorative Fences | 18.87% | 10 |
| Furnishings | 30.19% | 16 |
| Emblems and Icons | 7.55% | 4 |
| Totals | 100% | 53 |



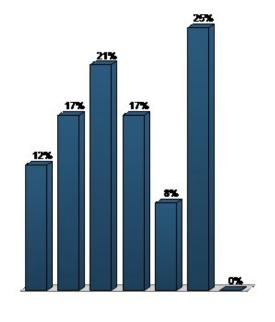
15. What are the three "must see" things in downtown? (Put yourself in a visitor's perspective) (Multiple Choice - Multiple Response)

| | Responses | |
|--------------------------------------|-----------|-------|
| | Percent | Count |
| Historic Buildings (walking tour) | 27.85% | 22 |
| Capitol / Government | 16.46% | 13 |
| Museums / Culture | 20.25% | 16 |
| Restaurants/Bars | 16.46% | 13 |
| Gaming | 3.8% | 3 |
| Retail/Shopping | 3.8% | 3 |
| Public Spaces | 2.53% | 2 |
| Special Events | 8.86% | 7 |
| Other (Please write on comment card) | 0% | 0 |
| Totals | 100% | 79 |



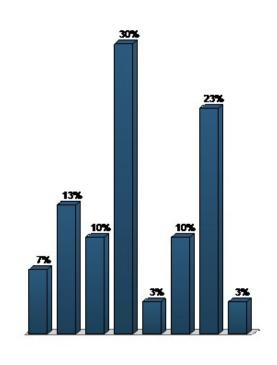
$16. \ What "needs work"? \ (Pick \ 3) (Put \ yourself \ in \ a \ visitor's \ perspective) \ (Multiple \ Choice - Multiple \ Response)$

| | Responses | |
|--------------------------------------|-----------|-------|
| | Percent | Count |
| Quality of cultural events | 11.9% | 10 |
| Quantity of cultural events | 16.67% | 14 |
| The diversity of the businesses | 21.43% | 18 |
| Ease of Parking | 16.67% | 14 |
| Wayfinding and directional signage | 8.33% | 7 |
| Overall visual quality | 25% | 21 |
| Other (Please write on comment card) | 0% | 0 |
| Totals | 100% | 84 |



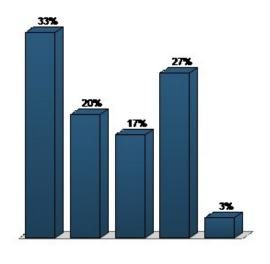
17. In the commitment to keep you informed, how did you hear about this meeting? (Multiple Choice)

| | Responses | |
|----------------------------------|-----------|-------|
| | Percent | Count |
| City Website | 6.67% | 2 |
| Email List | 13.33% | 4 |
| Other Website | 10% | 3 |
| Word of Mouth/Flyer | 30% | 9 |
| City Facebook | 3.33% | 1 |
| Other Social Media | 10% | 3 |
| Newspaper/ Digital Media | 23.33% | 7 |
| Community / Social Gatherings | 3.33% | 1 |
| Totals | 100% | 30 |



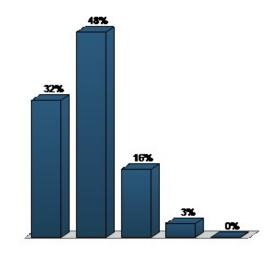
18. How would you rate the City's efforts to keep the community engaged? (Multiple Choice)

| | Responses | |
|-------------------|-----------|-------|
| | Percent | Count |
| Very Good | 33.33% | 10 |
| Good | 20% | 6 |
| Neutral | 16.67% | 5 |
| Needs Improvement | 26.67% | 8 |
| Not Good | 3.33% | 1 |
| Totals | 100% | 30 |



19. How would you rate the information presented tonight? (Multiple Choice)

| | Responses | |
|-------------------|-----------|-------|
| | Percent | Count |
| Very Good | 32.26% | 10 |
| Good | 48.39% | 15 |
| Neutral | 16.13% | 5 |
| Needs Improvement | 3.23% | 1 |
| Not Good | 0% | 0 |
| Totals | 100% | 31 |



20. While you may not agree with the results of this meeting regarding theming, do you feel this process is heading in the right direction? (Multiple Choice)

| | Responses | |
|----------|-----------|-------|
| | Percent | Count |
| I Agree | 74.19% | 23 |
| Neutral | 19.35% | 6 |
| Disagree | 6.45% | 2 |
| Totals | 100% | 31 |

